Linville Team Partners

COMMERCIAL REAL ESTATE

0.5 Acres on Fleetwood Circle

5248 FLEETWOOD CIRCLE, WINSTON-SALEM, NC 27106

IDEAL FOR DEVELOPMENT

FOR SALE



Parcel of land totalling ± 0.5 acres zoned RS9 with frontage on Fleetwood Circle. Site contains a single family residence built in 1947. The lot also fronts the interior of the Village at Robinhood shopping center. This parcel enables excellent ingress and egress when combined with the adjoining ± 0.8 acre parcel. Site offers easy access and great exposure to the growing areas of Brookberry Farms and Lewisville/Clemmons.

LEARN MORE ABOUT THIS PROPERTY



R. Tim Lichtenstein

- E Tim@LTPcommercial.com
- M 336.423.8292
- ₽ 336.724.1715

LT

Linville Team Partners

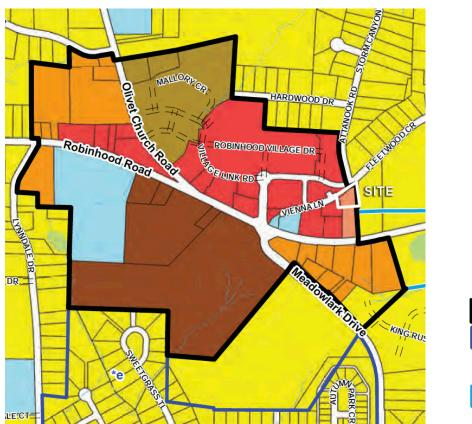
COMMERCIAL REAL ESTATE


0.5 Acres on Fleetwood Circle

5248 FLEETWOOD CIRCLE, WINSTON-SALEM, NC 27106

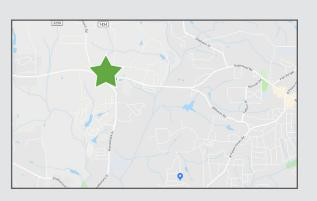
IDEAL FOR DEVELOPMENT

FOR SALE





- Parcel of land totalling ±0.5 acres located in one of the fastest growing areas of Winston-Salem
- Zoned RS9 with frontage on the interior of the Village at Robinhood shopping center
- Ideal location, easily accessible and surrounded by significant residential development and proposed senior housing
- Sales Price: \$250,000



Linville Team Partners

COMMERCIAL REAL ESTATE

0.5 Acres on Fleetwood Circle

5248 FLEETWOOD CIRCLE, WINSTON-SALEM, NC 27106

IDEAL FOR DEVELOPMENT

FOR SALE

LOCATION							
Address	5248 Fleetwood Circle, Winston-Salem, NC 27106						
PROPERTY DETAILS							
Property Type	Land	Acres	0.5	Property Subtype	Residential	Frontage	
Available Utilities							
TAX INFORMATION							
Zoning	RS9	Tax Value		Tax PIN(s)			
PRICING & TERMS							
Sales Price	\$250,000	Price/Acre	\$500,000	Terms			

Comments Parcel of land totalling ±0.5 acres zoned RS9 with frontage on Fleetwood Circle. Site contains a single family residence built in 1947. The lot also fronts the interior of the Village at Robinhood shopping center. This parcel enables excellent ingress and egress when combined with the adjoining ±0.8 acre parcel. Site offers easy access and great exposure to the growing areas of Brookberry Farms and Lewisville/Clemmons.

The information contained herein has been taken from sources deemed to be reliable. Linville Team Partners makes no representation or warranties, expressed or implied, as to the accuracy of this information. All information in this document is subject to verification prior to purchase or lease.

TO LEARN MORE ABOUT THIS PROPERTY, CONTACT:

R. Tim Lichtenstein

Tim@LTPcommercial.com